







Conférence internationale sur les Objectifs de Développement Durable (ODD) : quel agenda pour le Sénégal?

Senegal National Workshop on Data Roadmaps for Sustainable Development

King Fahd Palace, Dakar, Sénégal - 12 et 13 octobre 2016



































Overview Data Roadmaps for Sustainable Development



Aditya Agrawal October 2016

The Global Sustainable Development Goals

MDGs (2000-2015)





SDGs (2015-2030)

Developing country focused



Universal

Social



Social, Economic, and Environmental

Foreign Aid



Domestic Investment, Private Flows, and Aid

Official Statistics and Administrative Data



Big Data, Citizen Generated Data, Geospatial and Earth Observation Data, Open Data, and more





• 17 Goals, 169 Targets, 230 Indicators = Huge Data Needs



THE CHALLENGES:

Data are not available, dynamic, disaggregated, high quality, useable, accessible, open, or used effectively.

- Data on entire groups and key issues are unavailable.
- Data are not dynamic or disaggregated.
- Data quality is poor and major gaps remain.
- Data that exist are often not useable.
- Data that are useable are not accessible or open.
- Data that are accessible are often not used effectively.

DATA CHALLENGES LEAVE TOO MANY BEHIND



Civil Registration and Vital Statistics


Achieving sustainable development is only possible if we know where people living in poverty are and what they need. One in three children aged five years or younger have not had their births registered. Therefore, officially, these children do not exist in the system.

Nearly a third of the world's children under five doesn't officially exist

Globally, nearly

230 MILLION

five have never been registered




Worldwide, four in ten babies **born in 2012** were not registered



Data on Poverty are Scarce

77 countries lack sufficient data on those living in poverty.

Without frequent data, we cannot monitor whether countries are reducing poverty or not.





Source: http://www.worldbank.org/en/news/video/2015/07/09/my-favorite-number-77-reasons-we-need-poverty-data



Data on Gender are Woeful

Gender
Data
Gaps

Lacking coverage across countries and/or regular country production

Lacking international standards to allow for comparability

Lacking complexity: information across domains

Lacking granularity: detailed datasets allowing for disaggregation

Data2X has identified 28 gender data gaps across five domains: health, education, economic opportunities, political



partnering for a gender data revolution

Source: http://data2x.org/gender-data-gaps/



DATA FOR WHAT?

Improved Decision-Making and Policy

Increased Citizen Empowerment

Increased Innovation and Entrepreneurship

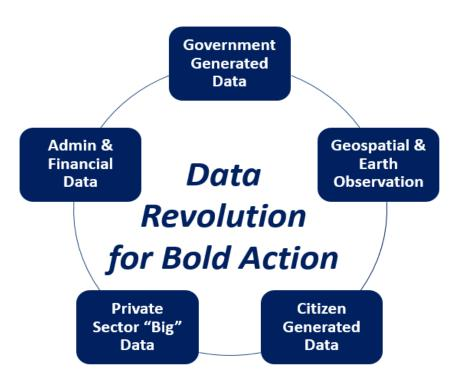


To Achieve and Monitor Sustainable Development



Harnessing the Data Revolution

"Data is the Oil of the 21st Century"



Disaggregated, Real-time, Dynamic, Open, Usable, Actionable

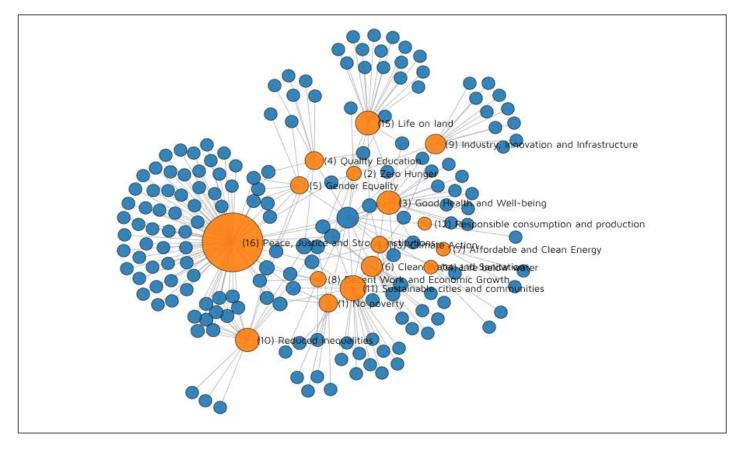
- Supporting and complementing government and civil society efforts to generate data for statistics for the formal SDG monitoring framework
- Unleashing innovation in production, accessibility and use of real-time, dynamic, disaggregated data from multiple sources



Earth Observation Data



Citizen-Generated Data





http://staging.winguweb.org/2015/datashift/



Privately Held (Big) Data

Customer Time (Velocity)

« Real Time »OperationManagement

Policies & Consulting

ex: Provide mobility information every hour for security staffing

ex: Provide real-time personal health risk to users in mobility

ex: Optimise hospital location for density of population

ex: Optimise distribution of drugs in function of diseases geography, calendar events,...

Single Data source

Multiple data sources

Variety of Sources for Data Analysis

Faster: monthly...daily...



SLOWER Data refresh (yearly, quarterly)



Open Data







WE CONVENE
WE CONNECT
WE CATALYZE...

better, more accessible, and usable data to help end poverty, fight inequality and injustice, and combat climate change.



The Global Partnership has 150+ Data Champions



























































































































































































































































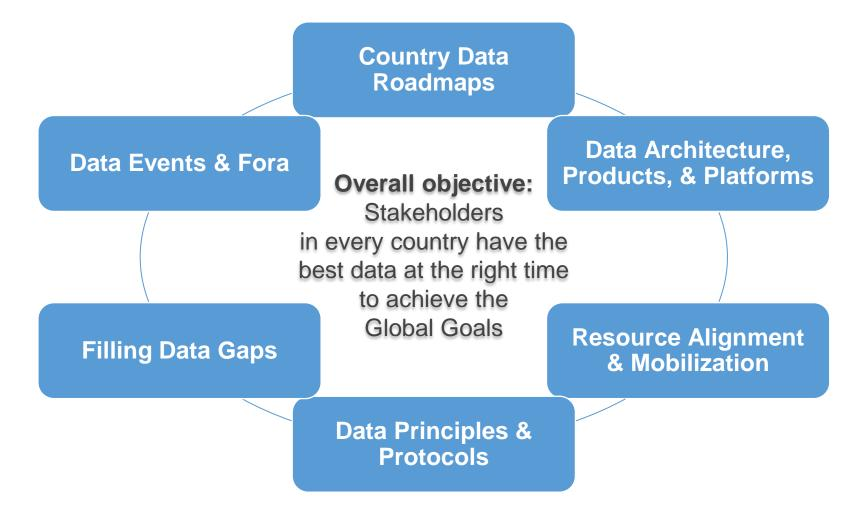








Convening, Connecting, Catalyzing





Data Roadmaps for Sustainable Development

Support countries at national and sub-national levels to develop and implement whole of government and multi-stakeholder data roadmaps for harnessing the data revolution for sustainable development, with particular emphasis on the SDGs and local priorities articulated in national plans.



What are Data Roadmaps in the Context of the Data Revolution for Sustainable Development?

- It's an action plan with short and long-term goals for addressing specific data needs and priorities in regards to SDG implementation.
- A data roadmap is ideally developed by governments at local, subnational or national levels according to local context and priorities:
 - Multi-stakeholder involvement
 - Situation assessment
 - Priority Mapping
 - Data/technology gaps assessment
 - Requirements analysis
 - Commitments to Action
- A data roadmap is part of an iterative and adaptive planning process.



Country Led Approaches

 The Data Roadmaps for Sustainable Development approach is iterative, based on experiences and implementation models from partner countries

- Colombia
- Philippines
- Sierra Leone
- Kenya
- Tanzania

- Senegal
- USA
- UK
- Egypt
- Mexico

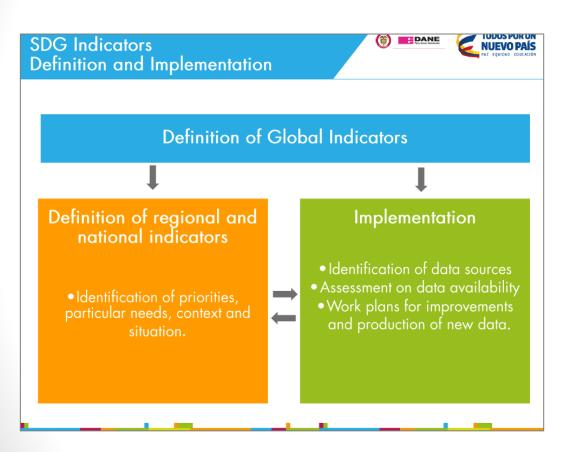
SDG Goals and Targets

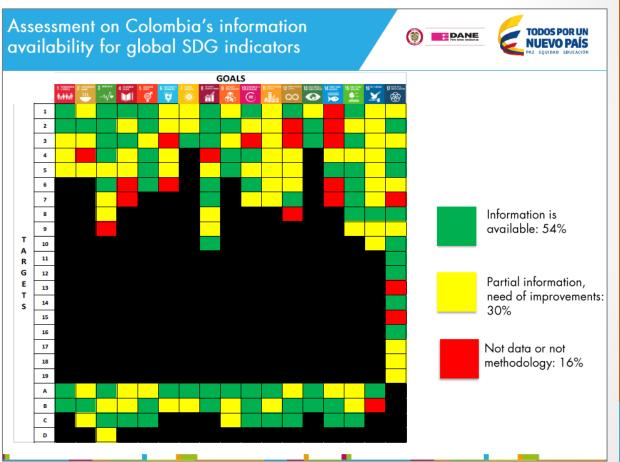
National Plans and Priorities

Localized Framework



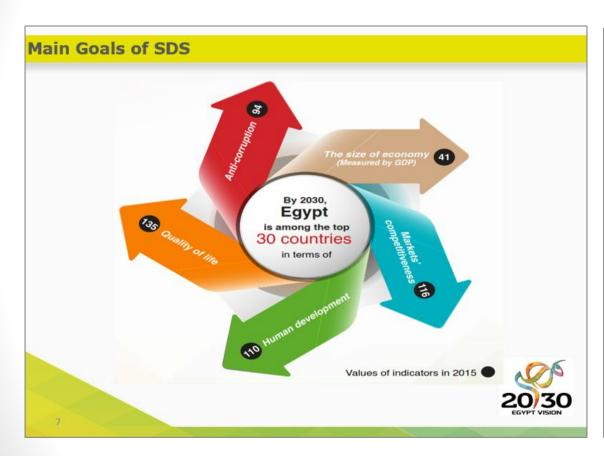
Colombia

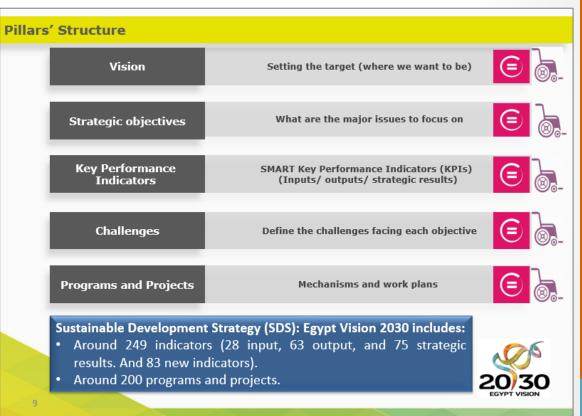






Egypt





Egypt



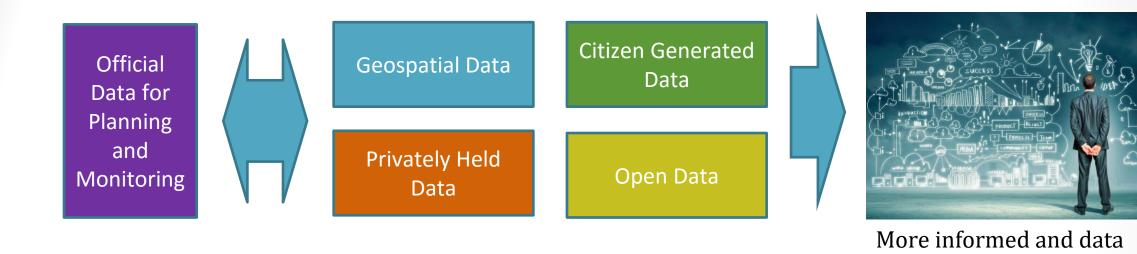
SDGs Goals Vs SDS's Pillars & Strategic Objectives

SDGs	SDS 2030: Pillars	SDS 2030: Strategic Objectives
Goal 1: End poverty in all its forms everywhere	Social Justice, Economic Development	Providing protection for the needlest groups.
Goal 2: End hunger, achieve food security and improved nutrition and promote sustainable agriculture		 Increasing GDP per capita to reach the level of the high-middle income countries in order to improve standard of living and reduce poverty levels.
Goal 3: Ensure healthy lives and promote well-being for all at all ages	Health	The improvement of the health of citizens within a framework of justice and equity.
		Achieve universal healthcare coverage for all Egyptians and ensure high quality services.
		Improve health sector governance.
Goal 4: Ensure Inclusive and Equitable Quality Education and Promote Lifelong Learning Opportunities For All	Education	Improving educational system quality to conform to international systems.
		Availing education for all without discrimination.
		Enhancing competitiveness of the educational systems & its outputs.
Goal 5: Achieve Gender Equality and Empower All Women and Girls	Economic Development	Achieving equal rights and empowering women



22

Data for Action



- Fill data gaps more efficiently, frequently and cost effectively
- Real-time, dynamic, disaggregated data
- Official and non-official data
- Use innovative approaches and range of stakeholder to solve problems



driven decision making

A Toolbox to Support Subnational and National Stakeholders

Principles and Standards

Capacity and Resources

Governance and Leadership

Multi-stakeholder

Situation Assessment

Priority Mapping

Gaps Assessment

Requirements Analysis

Roadmap Development Process

Toolbox

- Many processes are already in place.
- Tools and methods have been developed or are being developed.
- A data roadmap process acknowledges good practice, lessons learned, and tools applied from peers to inform its development.



SDG Data Roadmaps Toolbox:

Framework and Approach



- Minimum Essential Data
 Package

 Advanced Data Planning
 Tool (ADAPT)

 Aligning and Modernizing the
 NSDS in the Context of the
 Data Revolution

 CRVS Digitzation Guidebook

 Administrative Data to Achieve
 Official Statistic
- Demand-Driven, Cost-Effective Integrated Information Systems.

 Policy and Legal Frameworks.

 Business Models for Public-Private Partnerships.

 Data Islameny Workshops and Professionals.

 Data Francing and Multiast Accountability Pact.

 Global Philanthropy Data Schools of Philanthropy Data

- This framework will iterate and adapt based on further learning through national workshops and expert feedback.
- Intent is to provide a set of resources, some of which is already available through partner organizations, that support countries and subnational units in their SDG roadmap process.
- Meant to align with national strategies in place, be country led, based on local priorities.
- Supportive of SDG monitoring and dynamic data in the context of the data revolution.
- Phased releases at HLPF and UNGA



SDG Data Roadmaps Toolbox:

Getting Started with Data Roadmaps for Sustainable Development Data for Action Institutional. Financial and

Categories

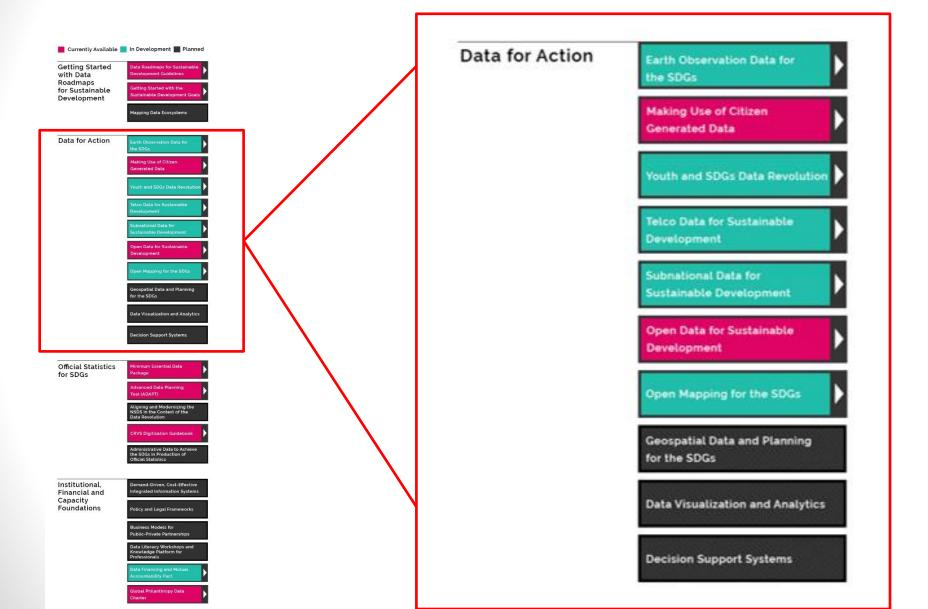
- Getting Started with Data Roadmaps for Sustainable Development
- Data for Action
- Official Statistics for SDGs
- Institutional, Financial and Capacity Foundations



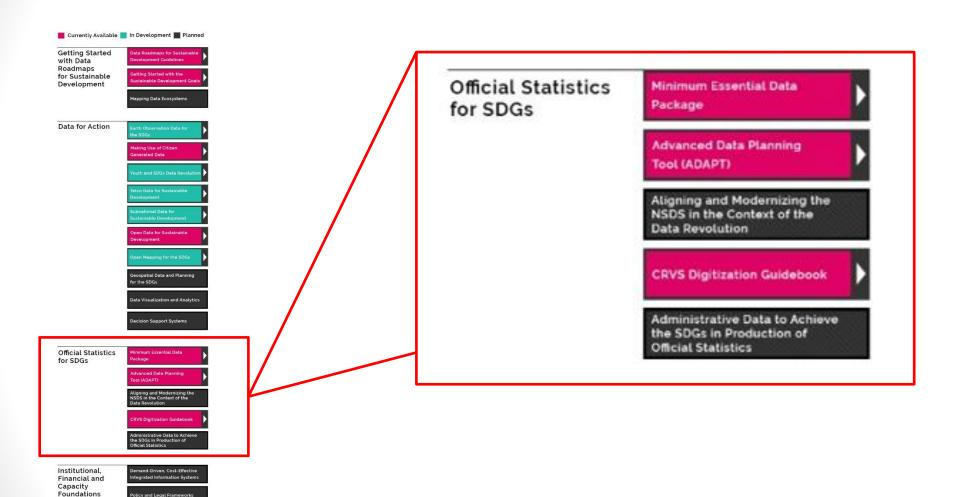
Toolbox: Getting Started with Data Roadmaps for Sustainable Development



Toolbox: Data for Action



Toolbox: Official Statistics for SDGs



Toolbox: Institutional, Financial and Capacity Building Needs



Data4SDGs Highway



DATA4SDGS DEVELOPER PLAYGROUND

Instantly search, refine and get the code to access SDG data for your applications. Code snippets available in all major languages.



PLAYBOOK

Learn how to turn your SDG data into data services and make it available to millions of software developers.

SHARED, OPEN SOFTWARE

All software used in the making of the developer playground is open source and available online. Take a look and if you want, contribute!



Worldbank Poverty Index Aqueduct: water stress projections

API | WORLDBANK Goal 3 Target 4

World Database on Protected Areas

API | IUCN AND UNEP | Goal 3 | Target 4

Victims of intentional Homocide

WORLD VICTIMS ON INTENTIONAL HOMODICE

API | NASA Goal 3 Target 4

Environmental democracy index

API | WRI Goal 3 Target 4

Epidemic

Environmental democracy index API | IUCN AND UNEP

API | WRI Goal 3 Target 4

Aqueduct: water stress projections

Epidemic

Goal 3 Target 4









